Student Success:

# Exploring online tools to track course success rates

College Council 11/4/2022

Bakersfield College

#### **Online Tools**

Institution-Set Standards (no login):

Bakersfield College Institution-Set Standards | Tableau Public

Course Retention and Success Dashboard\* (no login):

https://public.tableau.com/app/profile/bc.office.of.institutional.effectiveness/viz/CourseRetentionandSuccessRates/CourseSuccess

\* EW grades are counted as non-successful attempts

Course Bottleneck Dashboard\*\* (no login):

https://public.tableau.com/app/profile/bc.office.of.institutional.effectiveness/viz/BakersfieldBottleneckAnalysis/BottleneckSuccess

\* \* EW grades are not included in the calculations

Historical Course Success Dashboard (requires login): https://ir.kccd.edu/data-directory/historical-course-success-dashboard/index.html

Transfer-Level Gateway Completion Dashboard (no login): <a href="https://www.cccco.edu/About-Us/Chancellors-Office/Divisions/Educational-Services-and-Support/transfer-level-dashboard">https://www.cccco.edu/About-Us/Chancellors-Office/Divisions/Educational-Services-and-Support/transfer-level-dashboard</a>

Data Mart Course Success Link (no login): <u>California Community Colleges Chancellor's Office - Data Mart (cccco.edu)</u>

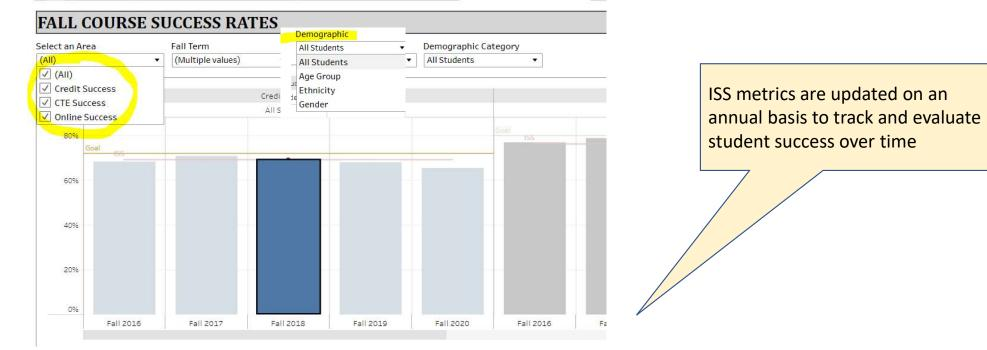
## **Bakersfield College**

#### [ISS Dashboard] Fall Course Success Rates

#### Bakersfield College Institution-Set Standards by

#### **BC Office of Institutional Effectiveness**

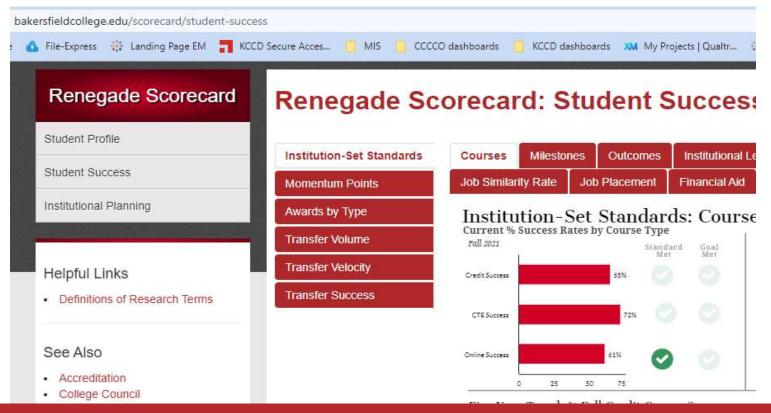
r < Milestones Associate, Certificates, & Trans... Bachelor Degrees & Units Accu... Fall Course Success Rates Li



53 0

### **Bakersfield College**

### Renegade Scorecard also shows the historical trends of Student Success metrics

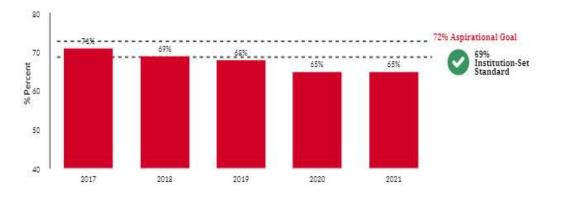


Bakersfield College

Office of Institutional Effectiveness

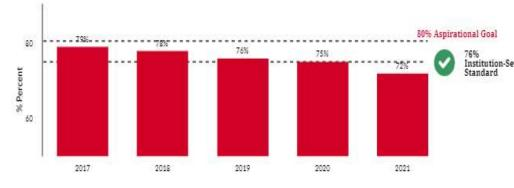


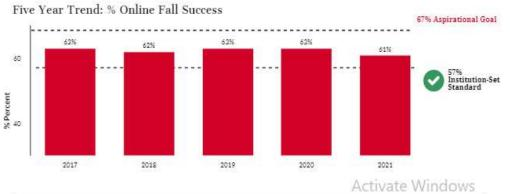
#### Five Year Trend: % Fall Credit Course Success



Average credit success rates have dipped below our ISS over the past 3 years

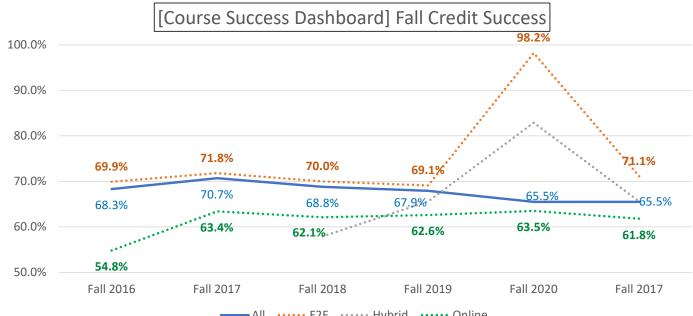
Five Year Trend: % CTE Fall Success





## Bakersfield College

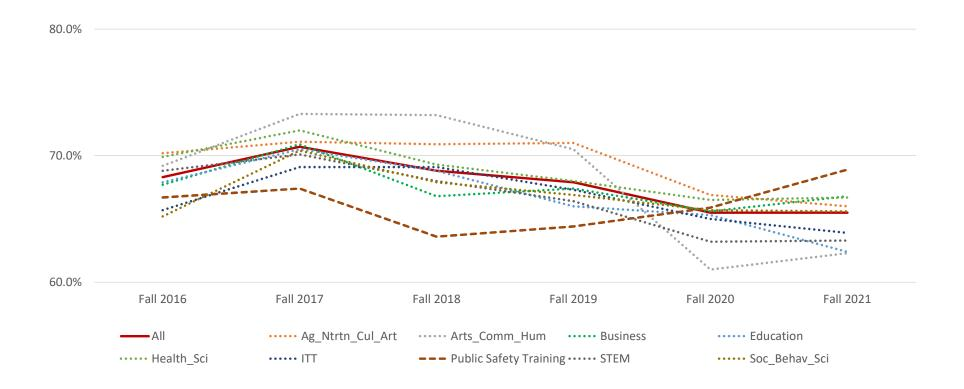




All	••••• F2F	••••• Hybrid	····· Online	

Course Enrollments	Fall 2016	Fall 2017	Fall 2018	Fall 2019	Fall 2020	Fall 2021
F2F	89%	88%	85%	81%	3%	36%
Hybrid			2%	2%	5%	7%
Online	11%	12%	13%	17%	92%	57%
All	61346	61190	66314	69376	67279	61343

#### [Course Success Rates Dashboard] Fall Credit Success Rates by Pathway



# Summary & Recommendations

- Though the gap between in-person/hybrid and online classes has narrowed, there remains a substantial gap in student success
- Overall credit success rates have dipped as online courses have become a much larger proportion of the college's offerings
- BC has a separate ISS for online classes and for CTE classes
- Recommendation: Adopt a separate standard for in-person/hybrid credit classes as a complement to the standard for online classes.
  - Discontinue setting a standard for all credit courses lumped together
- Recommendation: Evaluate the appropriateness of the online class success rate standard as average success rates of online classes has increased in recent years

# Discussions

